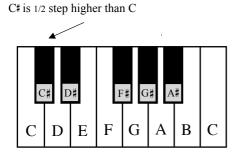
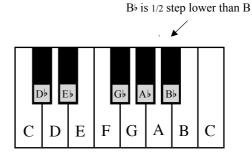
Sharps and Flats

A sharp sign (♯) placed in front of a note (♯••) raises its pitch a half step.


A flat sign (\flat) placed in front of a note ($\flat \rlap$) lowers its pitch a half step.






The black keys to the right (1/2 step higher) of a note are sharps and the black keys to the left (1/2 step lower) of a note are flats.

1. Practice drawing sharps by tracing over the guidelines. Draw six more in the remaining space.




2. Practice drawing flats by tracing over the guidelines. Draw six more in the remaining space.




3. Write a flat sign in front of each note and then name the note.



4. Write a flat sign in front of each note and then name the note.



5. Write a sharp sign in front of each note and then name the note.



6. Write a sharp sign in front of each note and then name the note.

